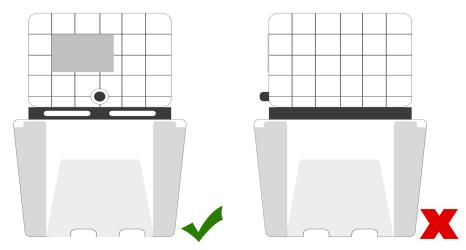
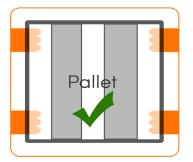
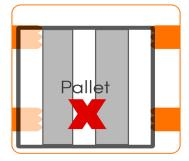
#### **POSITIONING GUIDELINES**



Ensure the outlet of your IBC faces forwards





Your IBC pallet should be centrally located on the IBC bund support columns.

# CONTACT

Address	Phone &	Phone & Fax		Online	
Ecosure	Office	+44 1763 261781	Email	sales@ecosure.co.uk	
Etills Ltd Unit 1	Fax	+44 1763 268409	Website	www.ecosure.co.uk	
Whiting Way Melbourn			Live chat o	available online	
Hertfordshire SG8 6NA					



# Ecosure Single IBC Bund

# User Guide





#### **THANK YOU**

Thank you for buying the Single IBC Bund. We hope you will be completly satisfied with your purchase. This industrial strength product is guaranteed frost-proof and is made from UV stabilised polymer.

#### **IMPORTANT SAFETY INSTRUCTIONS**

- IBC bunds must be sited on a flat, level concrete base ٠
- Clearly label individual containers with details of what they contain ٠ and any hazard they pose;
- Label storage areas with details of what can be stored in them; ٠
- Fit warning signs, for example appropriate hazardous substances • symbols (pictograms), at access points to dedicated stores;
- Store different materials separately so they can't mix if there's a ٠ leak (it's easier to deal with a spill of just one material than a mixture); this may be a legal requirement for some substances - see information from the HSE:
- Only keep the minimum working quantity of materials on site;
- Protect storage from extremes in weather whenever possible, for ٠ example sunlight, frost;
- Keep storage areas away, or isolated, from on site drainage, surface ٠ waters and groundwater and vehicle routes.

### SINGLE IBC DETAILS

Height	980mm
Length	1400mm
Width	1400mm
Grid	PE (if included)
Bund material	Polyethylene
Forklift access	2 sided (Front & Back)
Weight	75kg
Capacity	1350 litres



# Made from virgin polymer



